

Social determinants of child mortality in Niger: Results from the 2012 National Verbal and Social Autopsy Study

1

Alain K Koffi^{1,2}, Abdou Maina³, Asma Gali Yaroh⁴, Oumarou Habi³, Bensaïd⁵, Henry D Kalter^{1,2}

- ¹ The Institute for International Programs, Johns Hopkins Bloomberg School of Public Health, Baltimore, MD, USA
- ² Department of International Health, Johns Hopkins Bloomberg School of Public Health, Baltimore, MD, USA
- ³ Institut National de la Statistique, Niamey, Niger
- ⁴ Ministry of Health, Niamey, Niger
- ⁵ UNICEF/Niger country office, Niamey, Niger (retired staff)

Background Understanding the determinants of preventable deaths of children under the age of five is important for accelerated annual declines – even as countries achieve the UN's Millennium Development Goals and the target date of 2015 has been reached. While research has documented the extent and nature of the overall rapid decline in child mortality in Niger, there is less clear evidence to provide insight into the contributors to such deaths. This issue is the central focus of this paper.

Methods We analyzed a nationally representative cross—sectional sample of 620 child deaths from the 2012 Niger Verbal Autopsy/Social Autopsy (VASA) Survey. We conducted a descriptive analysis of the data on preventive and curative care, guided by the coverage of proven indicators along the continuum of well child care and illness recognition and care—seeking for child illnesses encompassed by the BASICS/CDC Pathway to Survival model.

Results Six hundred twenty deaths of children (1–59 months of age) were confirmed from the VASA survey. The majority of these children lived in households with precarious socio–economic conditions. Among the 414 children whose fatal illnesses began at age 0–23 months, just 24.4% were appropriately fed. About 24% of children aged 12–59 months were fully immunized. Of 601 children tracked through the Pathway to Survival, 62.4% could reach the first health care provider after about 67 minutes travel time. Of the 306 children who left the first health care provider alive, 161 (52.6%) were not referred for further care nor received any home care recommendations, and just 19% were referred to a second provider. About 113 of the caregivers reported cost (35%), distance (35%) and lack of transport (30%) as constraints to care–seeking at a health facility.

Conclusion Despite Niger's recent major achievements in reducing child mortality, the following determinants are crucial to continue building on the gains the country has made: improved socio—economic state of the poor in the country, investment in women's education, adoption of the a law to prevent marriage of young girls before 18 years of age, and implementation of health programs that encourage breastfeeding and complementary feeding, immunization, illness recognition, prompt and appropriate care—seeking, and improved referral rates.

Correspondence to:

Dr Alain K. Koffi
Department of International Health
Johns Hopkins Bloomberg School of Public
Health
615 N. Wolfe St., Suite E8610
Baltimore, MD, 21205, USA
akoffi1@jhu.edu

With a population over 15 million people in 2011, the Republic of Niger is West Africa's second–largest country [1]. This landlocked country is characterized by chronic food security issues, natural crises, including droughts, floods and locust infestation, and a level of poverty that reflects more than a decade of periodic political instability. Niger's poverty rate of 46.3% makes it one of the world's poorest countries. Per capita income, at \$360, puts it at the very bottom of the 187 countries ranked by the United Nations Development Program's Human Development Index [2]. In this fragile nation, women and children suffer the greatest burden of poor health and inequality [3]. Niger's social indicators have improved significantly over the past two decades, as progress toward the Millennium Development Goals (MDGs) is a main priority of the government.

The Government of Niger's policies in support of universal access, provision of free health care for pregnant women and children, and strong nutrition programs have enabled the country to decrease child mortality at a pace that exceeded expectations. These policies are enshrined in general principles and international strategies such as primary health care and the Bamako Initiative. Thus, its health system is organized into three administrative and service levels: local/district, intermediary/regional and central/national. At the local level, public sector services are provided by community health posts (*Case de Santé*), integrated health centers (*Centres de Santé Intégrés*), and district hospitals. About 75% of health posts are staffed by CHWs (the rest by a nurse or midwife), and health centers and hospitals are staffed by at least one nurse, midwife or physician.

Recently, the Niger countdown case study showed far greater reductions in child mortality than in neighboring West African countries. In tandem with its efforts to tackle malnutrition, the government of Niger has put in place several measures to reduce childhood mortality. For the past few years, children under five have received free health care, while significant progress has been made in immunization coverage, recruitment of health staff and in the number of malaria cases treated. Collectively, these factors have contributed to a rapid reduction in the under–five child mortality rate, from 226 deaths per 1000 live births in 1995, to 128 deaths per 1000 in 2009 – a remarkable 43% reduction [4].

In preparing child mortality–reduction strategies in the post–2015 era, progress in reducing child deaths around the globe will require new and different strategies from those used to get the world to the current point. For instance, it is important for each country to know not only the magnitude of under–five mortality, but also the biological causes and social determinants of these deaths in order to assess needs and develop programs that will reduce avoidable child deaths more quickly. Thus, reliable direct

estimates of the causes and the determinants of under—five deaths are needed to efficiently tailor evidence—based policies and programs.

A national verbal/social autopsy (VASA) study was conducted in Niger as part of the Child Health Epidemiology Reference Group's (CHERG) recent efforts to directly measure the causes and determinants of neonatal and child mortality in selected high–priority countries.

The current paper aims to complement the recently published verbal autopsy findings [5] and reports on the social autopsy data of post–neonatal deaths. The objective is to provide insights into modifiable family, household, and health system factors that contributed to the deaths of children (1–59 months) from 2007 to 2010 in Niger, information that will be vital to health policymakers in government and non–governmental organizations as they develop new policies and programs for better resource planning in the post–2015 period.

METHODS

Study sample/VASA instruments/Data collection

Details of the statistical sample size calculation, VASA instruments, and data collection are available elsewhere [5]. In summary, the sample of deaths included in the Niger VASA study was identified by the Niger National Mortality Survey (NNMS) conducted in July–August 2010. The VASA study aimed to examine samples of the most recent 605 neonatal (0 to 27 days old) and 605 child (1 to 59 months old) deaths. The final VASA sample consisted of 1166 (96.4%) completed interviews of 1210 attempted, including 93 stillbirths, 453 neonatal deaths and 620 child deaths, with mean interview recall periods of 3.5 years (range 2–5 years) for the neonatal deaths and 2.7 years (range 2–5 years) for the child deaths. The current study focuses solely on the deaths of the 620 children (1 to 59 months).

The VASA questionnaire blends the Population Health Metrics Research Consortium (PHMRC) VA questionnaire with the CHERG SA questionnaire [6]. The interviews were conducted in French and the two main languages of Niger, Haoussa and Zarma, using a CSProX [7] software application developed for the VASA study to assist interviewers to capture responses with minimal data entry errors in the field directly on netbook computers.

There were seven data collection teams, each led by a field supervisor. The interviewers were 12 female and eight male native speakers of Haoussa and/or Zarma. The teams completed the data collection in 55 days.

Statistical analyses

A descriptive analysis was conducted of the data on preventive and curative care, guided by the coverage of key indicators along the continuum of normal well child care and illness recognition and care—seeking for child illnesses encompassed by the BASICS/CDC Pathway to Survival model [8–10]. The 2010 NNMS data require the use of cluster sample weights to obtain nationally representative estimates. Thus all of the results presented here are weighted in order to compensate for threats to external validity inherent to the sample selection approach [11].

The list and definitions of some operational variables used throughout this paper are in the **Online Supplementary Document**.

All the interventions examined by this study have been shown to be efficacious and effective in promoting child survival and thus are included among the interventions examined by the Lives Saved (LiST) tool [10] or recommended by the WHO, and so should be accessible to all children.

The SA data also assessed factors that might help explain why desirable actions were not taken, including socioeconomic and demographic factors, recognition of illness severity, decision makers, and self–identified care–seeking constraining factors.

Ethical approval

The study was approved by the National Consultative Ethics Committee of the Niger Ministry of Health and by the Institutional Review Board of the Johns Hopkins Bloomberg School of Public Health. All the study personnel received training in ethical principles and practices for human subject's research, and informed consent was given by all study participants before the VASA interview was conducted.

RESULTS

A high proportion (91.5%) of the respondents, who were selected to be the child's main caretaker during the fatal illness, were the child's mother.

Socio-demographic characteristics of the deceased children (1–59 months) and their households

The sociodemographic characteristics of the deceased children are presented in **Table 1**. The median age at illness onset was 12 months (SD = 14.0; range 0–day to–48 months) and the median illness duration was 7 days (SD = 40.1; range 0–day to 10 months). The majority of deaths occurred in the post–neonatal (1–11 months of age) and second–year (12–23 months of age) periods, 44.5% and

Table 1. General mortality indicators and demographic characteristics of 620 children (1–59 months) deaths, Niger, 2007–2010

Characteristics	FREQUENCY (No.)	Percent
Median age at illness onset (in months)	12 (SD=13.98)	
Median illness duration (in days)	7 (SD=40.11)	
Median age at death (in months):	12 (SD=13.86)	
1–11	276	44.5
12–23	135	21.8
24–59	209	33.7
Sex:		
Male	304	49.1
Female	316	50.9
Masculinity ratio (Boy/Girl×100)	96	
Place of birth:		
Hospital	22	3.5
Other health provider or facility	143	23.0
On route to a health provider or facility	8	1.4
Home	445	71.8
Other	2	0.4
Place of death:		
Hospital	52	8.3
Other health provider or facility	63	10.2
On route to a health provider or facility	24	3.9
Home	470	75.9
Other	10	1.6
Don't know	1	0.1
Child possessed a vaccination card:		
Yes, seen	79	12.8
Yes, not seen	352	56.8
No card	189	30.4

SD - standard deviation

21.8%, respectively. The data showed slight differentials between deaths of females and males, with a male ratio of 96. Most (71.8%) of the deceased children were born at home; the majority (n = 470 or 75.9%) also died at home. The vast majority (87.2%) of mothers did not have or could not present a vaccination card for the deceased child.

Table 2 shows the characteristics of the mother, her domestic partner, and the household. Approximately 97% of the mothers were married or living with a man at the time of the interview; the vast majority (94%) entered into a union before 20 years of age and had little or no education. Indeed, 87.3% had 0 years of schooling. The occupation most cited for the father as the breadwinner was farmer/ agricultural worker (70%). Average household size was 7.7 persons. Only 11% percent of the households had electricity, one in three had access to an improved source of drinking water, 7% used improved sanitation (flush or improved pit toilet) and 98% of the households used firewood for cooking. About 10% of the households had flooring made of cement and 32% had a separate room for cooking. It took on average 80 minutes for the caregiver to reach the usual health care center from her household. The families had been living in the same community for about 18 years

Table 2. Characteristics of the mother and her household, 620 children (1–59 months) deaths, Niger, 2007–2010

children (1–59 months) deaths, Niger, 200		
CHARACTERISTICS	FREQUENCY (No.)	PERCENT
Married or living with a man	599	96.6
Mean age when first married (years):	15.7 (range	
12–15	355	59.3
16–19	208	34.7
20–30	36	6.0
Mother's mean age at time of child death (in years):	27.7 (range 11–50)	
11–19	73	11.8
20–24	149	24.0
25–29	152	24.5
30–34	103	16.7
35–50	109	17.6
Don't know	34	5.6
Mean years of maternal schooling:	0.6 (range 0–10)	
0	541	87.3
1–3	15	2.5
4–6	26	4.3
>6	22	3.5
Don't know	15	2.4
Father years of schooling (mean years of schooling):	1.0 (range 0–16)	
0–3	499	80.5
4–6	13	2.1
>6	40	6.5
Don't know	35	5.7
Household characteristics		
Main breadwinner:		
Father	596	96.2
Mother	11	1.8
Other	13	2.1
Main breadwinner is farmer/ agricultural worker	435	70.2
Mean years continuously living in community	17.7 (range 0–69)	
Household size (mean)	7.7 (range	2–25)
Household has electricity	67	10.8
Use of piped water in-house water supply	208	33.6
Use of improved sanitation (improved pit for toilet)	43	7.0
Separate room for cooking	198	32.0
Household uses firewood for cooking	609	98.2
Floor of the house made of cement	63	10.2
Mean travel time to nearest health facility		
(min)	80.4 (range 0	– 1380)
Social capital:		
In last 3 years, community worked together on at least 1 of the following: schools, health, jobs, credit, roads, public transport, water, sanitation, agriculture, justice, security, mosque/church	540	87.2
Mother was NOT able to turn to any persons or community groups or organizations for help during the pregnancy or child's fatal illness	379	61.2
Mother and her family have never been denied any of the following community	536	86.4

on average, yet 61% of the mothers reported they did not have anyone to help them during their child's illness.

Preventive home care

The exclusive breastfeeding and complementary feeding status among the 414 children whose fatal illnesses started between 0–23 months of age are presented in **Figure 1**. Overall, just 24.4% (n=101) were appropriately fed. In more detail, about 23.9% (n=38) of the 159 children whose fatal illnesses began at 0–5 months of age were exclusively breastfed. And only 28.9% (n=54) of the 187 breastfed children 6–23 months old received the recommended complementary non–liquid feeds each day before the illness began.

Figure 2 shows the preventive home care received by the children along the continuum of care. About one in two (49.1%) of 405 children were likely to be exposed to smoke, ie, he/she was usually near the mother when she cooked inside the house. Sixty—three percent of the children always slept under an insecticide—treated bed net before their fatal illness began.

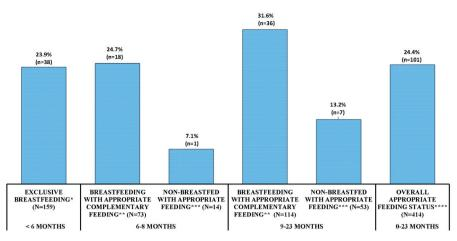
Preventive health facility care

Figure 2 further shows the percentage of the deceased children (12–59 months of age, n=344) who received vaccinations against the six major preventable childhood diseases by one year of age. These findings were based on the vaccinations dates documented on the vaccinations cards, seen in about 13% of the cases, parental/respondent recall (87%), or a combination of the two. Overall less than a quarter (23.6%) of the deceased children 12–59 months were fully immunized against these diseases before their fatal illness began. The highest coverage was for BCG, DPT1 or PENTA1, and polio1, ranging from 69.2% to 70.9%. Sixty—two percent of children aged 12–59 months received measles vaccine. The deceased children were least likely to be fully immunized against DPT or PENTA by age one (just 34.8% had had all three doses).


Among the 12–59–month–old children, it took the group of fully immunized children on average 31 minutes less travel time to the nearest health care facility than the not–fully immunized children (63–minute vs 94–minute, P=0.050).

Curative care

Figure 3 presents the breakdowns in the Pathway to Survival that contributed to the deaths of the children. Of the 620 completed interviews, 19 caretakers reported that they took some action at the time the fatal illness was noticed, yet the data on type of action was missing. Thus, the Pathway to Survival analysis included only the 601 children whose caretakers provided information on care—seeking.



CHILD'S AGE AT ILLNESS ONSET



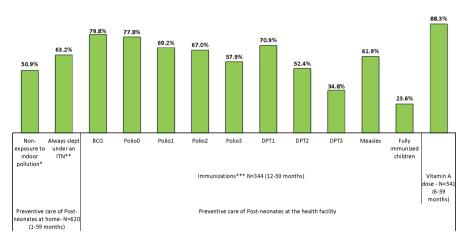


Figure 2. Coverage along the continuum of care for 1-59 month old child deaths in Niger from 2007-2010. Legend: *Proportion of children who were NOT usually nearby their mother when she cooked inside the home. **Insecticidetreated bed net. ***Information on immunizations was obtained either from the vaccination card or when there was no written record, from the respondent (mainly the mother). Polio0 is the Polio vaccination given at birth; fully Immunized children received BCG, measles, and three doses each of DPT and polio vaccine (excluding polio vaccine given at birth).

Nearly all (96.2%) of caretakers of the 601 children recognized that their child had a severe or possibly severe symptom when they first noticed that the child was ill. More than 88% of the children (n=530) received care, or their caretakers sought or tried to seek care; 17 (2.8%) children "died immediately"; and no care was given or sought for the other 54 (9.0%) children. About 58% of those who "died immediately" and 26% for whom "no care was given or sought" were ranked as being severely ill at the time their caregiver first noticed the illness. For these groups the fatal illness occurred at 7 months of age, and lasted, respectively, 1 and 3 days.

The vast majority (87.2%, n=462) of the group of 530 children who received or whose caretakers sought or tried to seek care, first sought care outside the home; 68 (12.8%) first received home care, and 36 of these 68 later sought or tried to seek outside care. In total then, 498 received, sought or tried to seek care outside the home, and the me-

dian length (or delay) from the illness onset until formal health care—seeking was 1 day.

When care was sought outside of the home, the vast majority (92.6%, n=461) received only formal care, 16 received both informal and formal care, and 21 received informal care only. The delay in seeking formal care was longer for those who sought informal and formal care than for those who sought only formal care (Median 2 days vs 1 day, P<0.045).

Out of the 477 children for whom formal care was sought, 102 (21.4%) did not reach the health facility because they died before setting out, died en–route or could not reach the health care provider. The remaining 375 (78.6%) children reached the first health care provider after about 67 minutes travel time. About 2 in 3 (n = 243, 64.8%) of these 375 children went to a health center, 5 went to a private clinic, 63 to a health post, 56 (14.7%) went to a non–governmental organization (NGO) or governmental hospital,

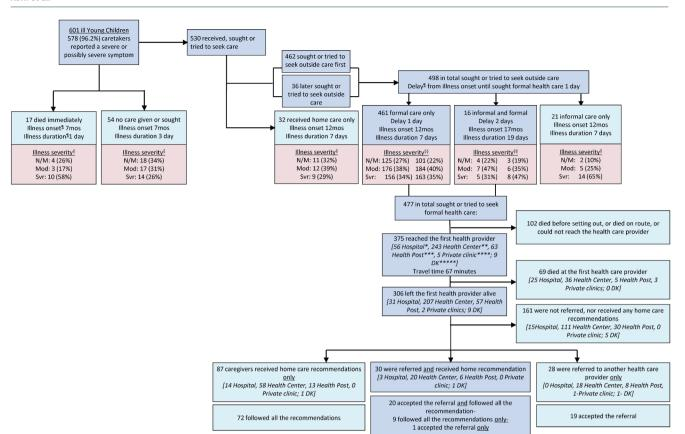


Figure 3. The "Pathway to Survival" for 601 deceased Young Children in Niger, from 2007-2010. Legend: §Illness severity at onset. §§Illness severity at onset and when caregiver decided to seek formal care. N/M=normal/mild, Mod=moderate, Svr=severe. *Hospital includes governmental or non-governmental hospital. **Health center includes governmental or non-governmental health center. ****Health post includes governmental or non-governmental health post. *****Private clinic formal or non-formal. *****DK: Don't know where but with a community health worker, a nurse or a midwife.

and 9 went to a health facility (staffed by a community health worker, a nurse or a midwife) for which the name or type could not be identified with the available data.

Sixty—nine (18.4%) of the 375 children that reached a first provider died at that provider, including the 25 out of 56 (44.6%) that reached a hospital. And 161 children out of the 306 (52.3%) that reached a health provider and left the provider alive were not referred nor given any home care recommendations. The remaining 145 were either only referred (n=28) to a second health care provider, or only received home care recommendations (n=87), or were referred and received home care recommendations (n=30). In summary, just 58 (19.0%) of the 306 that left the first provider alive were referred. However, when recommendations were received, or referrals provided, most of the caregivers (67%—100%) followed all the recommendations or accepted the referral and went to a second health care provider.

Figure 4 explores the care–seeking constraints for fatal child illnesses. In total, 113 caregivers reported that they had some concerns or problems in seeking care from a health care provider, for their child's fatal illness. Cost (35.4%), distance (34.5%) and lack of transport (30.1%)

were the primary disincentives for care—seeking at a health provider. Another constraint prevailed among the 36 children who did not seek any formal care: 41.7% of caregivers thought that the child was not sick enough to warrant care.

DISCUSSION

The significance of this study lies in its goal to unveil the modifiable social, behavioral, and health system determinants of post—neonatal and child deaths in Niger between 2007 and 2010.

Findings from this study show that the majority of the deceased young children lived in households with precarious socioeconomic conditions, ie, lacking basic commodities such as electricity, sanitation, and clean water. There is a myriad of evidence to suggest that low standards of living adversely affect child morbidity and survival [12]. Improved safe water supply and community—wide sanitation are crucial interventions.

Exposure to household air pollution in the study setting was considerable: some 90% of the households lacked access to electricity and many relied on kerosene lamps and

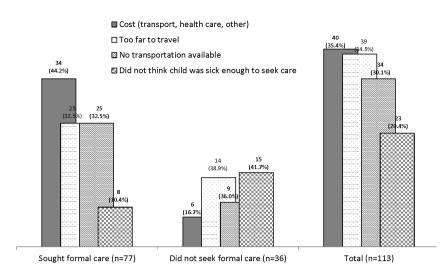


Figure 4. Main care-seeking constraints for child illness (N=113 caregivers).

other polluting alternatives for lighting, about one in three children were usually near their mother while she was cooking indoors. Almost all of the households used biomass fuel for cooking. All of these conditions constitute a large and growing cause of environmental health risks, particularly among children due to the immaturity of their respiratory system. There is consistent evidence that exposure to indoor air pollution can lead to acute lower respiratory infections, and can increase the incidence of pneumonia to twice that of children not exposed [13,14]. Improving access to modern energy that emits less pollution, both in the home and the community, can benefit the health of children in the study setting.

Moreover, this study showed that both parents, especially mothers of deceased children had little or no education. Overwhelming evidence demonstrates the benefits of providing universal education to mothers. The children of mothers with no education are 2.7 times more likely to die than children of mothers who have more than 12 years of education [15].

This study showed that the vast majority of mothers of deceased children entered into marriage before their 20th birthday. The legal age of marriage for girls in Niger is 15 years. A law has been proposed to change the age to 18 years for girls but is yet to be adopted. It is known that early marriage has a direct impact on the health and mortality of children [16]. Understandably, the international community supports measures that aim to prevent early pregnancy and its poor health outcomes by preventing marriage before 18 years of age, by increasing knowledge and understanding of the importance of pregnancy prevention, by increasing the use of contraception and by preventing coerced sex [17].

The low rate of exclusive breastfeeding found in this study is of concern. The benefits of exclusive breastfeeding for 6

months include the reduction of the risk of diarrhea [18] and respiratory illness [19]. For the mother, exclusive breastfeeding is found to delay the return of fertility [20], and accelerate recovery of pre–pregnancy weight [21].

The overall high rate of undernourishment of children whose fatal illness began between 0–23 month–old revealed by this study is problematic. More striking, this study revealed that the vast majority of the non–breastfed children did not receive the daily appropriate recommended feeds. A previous study estimated that a non–breastfed child is 10 times more likely to die from diarrhea in the first six months of life than an exclusively breastfed child [22].

Undernourishment among children leads to malnutrition that in turn affects their immune system. They are more likely to become sick with common illnesses such as malaria, diarrhea, or respiratory infections, and the risk of death is very high [23]. Overall, it is estimated that nutrition—related factors contribute to more than one—third of deaths in children under five years of age [24].

Food taboos and lack of knowledge have been identified as the underlying causes of malnutrition in Niger [25] and are a hindrance when it comes to improving children's health and nutritional status. Awareness–raising among families and communities must be one of the pillars to generate behavioral change in the population in general and among mothers of children under five in particular. More specifically, promotion of exclusive breastfeeding and complementary feeding practices has been proven to improve the nutrition and health of children and mothers [19–21,26].

The current study revealed that just 23.6% of deceased children 12–59 months were fully immunized before the fatal illness began, compared to 37.5% among alive children by 1 year of age as reported by the 2012 Nigerien demographic and health survey [27]. These low proportions

suggest that the need to increase the vaccination coverage within the country cannot be overemphasized.

The study also revealed that the average travel time to the nearest health care facility inversely affected the immunization status of the deceased children. This finding corroborates those of previous studies [28].

Caregivers' ability to recognize the illness and subsequently seek appropriate care for their children is pivotal to control diseases such as malaria, pneumonia, and diarrhea [29]. In the current study, caregivers were questioned only on illness signs and symptoms, but not on their recognition of specific illnesses as seen elsewhere [30]. And while almost all caregivers could report on a severe or possibly severe symptom or sign at the onset of their child's illness, nearly one-fifth did not seek or try to seek care outside of the home. This finding suggests that the mothers failed to recognize the meaning of these signs of common severe childhood illnesses as shown in previous studies [31,32]; therefore many did not seek appropriate care for their children. This echoes the need for the Nigerien government to effectively implement and support the integrated community case management (iCCM) strategy that enables CHWs to provide life-saving interventions closer to home to address common childhood illnesses that were formerly provided only by facility based nurses and doctors [33]. This strategy is expected to result in a greater reduction of childhood deaths, especially if properly delivered at no cost to the country's most disadvantaged communities.

In this study, nearly two—thirds of the children reached a first health care provider, offering the opportunity for effective treatment of the illness or referral if needed. Notably, 63 (16.8%) and 243 (64.8%) of 375 children that reached a first health provider were seen at a health post or health center, respectively. Health posts are able to manage uncomplicated childhood malaria, pneumonia and diarrhea, while providers at health centers treat all types of childhood illnesses and perform some laboratory tests and procedures such as lumbar puncture. Yet, these facilities have at their disposal only a minimal number of materials and drugs [34]. Therefore, providers at those facilities are entitled to refer severe or difficult cases to a higher level of care, usually to a health center, mini—hospital or a nearby district hospital [34].

The management of the children's illnesses at the first provider could have been questionable. Despite that almost all the children were reported by their caregivers to have exhibited signs of severe or possibly severe illness, more than half who reached and left the first health care provider alive were not referred nor received any home care recommendations, suggesting a poor quality of care. The reasons why this significant proportion of sick children was not referred nor received any home care recommendation are unclear

and warrant further study. It has been previously reported that Niger has a very low hospitalization rate due to a low referral rate and major accessibility problems [35], and that health care workers often do not refer, and caretakers frequently do not follow referral recommendations [32]. Healthcare workers may also have difficulty in complying with guidelines for referral – especially in rural areas where caretakers may be faced with many communication and transportation barriers [35]. Notably, cost, distance and lack of transport were reported by caregivers as the most important constraints to seeking care from a health provider during the child's fatal illness, followed by not understanding the severity of the child's illness, which was actually the main reason that constrained the caregivers who did not go to a health care provider for their child's fatal illness.

This study has some limitations that were partly discussed in previous papers [5,36]. The long recall period of up to five years was mainly due to the retrospective design adopted for the VASA studies and the importance to include an adequate sample size of deaths. Consequently, this could have compromised the respondents' recall of events, thereby, the validity of the findings.

In addition, while we sought some information from wellchild and medical records available in the home, these were rarely available. For example, the majority of immunization records came from parental recall, and infrequently from the vaccination cards or health records. Nevertheless, several problems have been reported for the information provided both by vaccination cards and parental recall [37,38]. Parental recall may be inaccurate if parents forget the type and the numbers of vaccinations received, provide socially desirable responses, are not the person who brought the child to the vaccination session, or received incorrect information on vaccine schedules from providers. Vaccination cards may be incomplete or inaccurate if providers fail to record the doses administered or caregivers forget to bring the card to a vaccination session or, plausibly, unavailable if they were buried along with the deceased child.

Finally, a group of survivors would have allowed the analysis to test whether or not there were significant differences between the coverage of interventions among cases (deceased children) and controls (alive children). However, the lack of a comparison group in SA studies is common and not so necessary since we are studying interventions that should be accessible to all children.

CONCLUSION

As governments and UN institutions work towards agreeing on a post–2015 framework, it is equally imperative that countries such as Niger commit explicitly to completing the job started by the MDGs, by adopting a target date to

end preventable child deaths. The current study is timely in that it provided information previously not available in Niger either at the local or national level.

Of note, the government of Niger and stakeholders are engaged in steps for the use of the overall VASA study results to support the revision of the child survival strategy for the country. For example, in order to improve access to better health services for children, the government approved the transformation of some health posts into health centers with an average of 50 health posts transformed per year by December 2014; and the immunization program is being

strengthened with the introduction and widespread provision of the Pneumococcal vaccine in the country [39].

Yet, the country needs to do more by adopting and enforcing the law to prevent marriage of young girls before 18 years of age, and encouraging women's education and empowerment. Implementation of health programs that encourage breastfeeding and complementary feeding, illness recognition, prompt and appropriate care—seeking and improved referral rates for severe or possibly severe child illnesses will also go a long way towards curtailing child mortality in Niger.



Acknowledgments: Funding for the VASA study was provided by the Bill and Melinda Gates Foundation through a grant to the U.S. Fund for UNICEF for the Child Health Epidemiology Reference Group, and by the UNICEF country office of Niger. The funders had no role in the study design, data collection and analysis, interpretation of data, decision to publish, or preparation of the manuscript. We are extremely grateful to Dr Robert E. Black (REB), Director of the Institute for International Programs, Department of International Health, Johns Hopkins University, Bloomberg School of Public Health—for his fruitful comments on an earliest version of this paper.

Authorship declaration: HDK and AKK contributed in designing the study in Niger. OH, AM, KB, AKK, and HDK contributed to acquiring the data. AKK, AM, and AGY analyzed the SA data. AKK drafted the manuscript with significant input from HDK, KB, and AGY. All authors have given final approval of the version to be published.

Competing interests: All authors have completed the Unified Competing Interest form at www.icmje. org/coi_disclosure.pdf (available on request from the corresponding author), and declare no competing interests.

REFERENCES

- 1 Institut National de la Statistique. Annuaire Statistique du Niger 2007–2011. Niamey, Niger. Available: http://www.stat-niger.org/statistique/file/Annuaires_Statistiques/AS2007-2011STRUCTUREPOPULATION.pdf. Accessed: 6 June, 2015.
- 2 UNDP. Human development index 2014. Available: http://hdr.undp.org/en/content/human-development-index-hdi-table. Accessed: 6 June, 2015.
- 3 Burki TK. Malaria and malnutrition: Niger's twin crises. Lancet. 2013;382:587-8. Medline:23961550 doi:10.1016/S0140-6736(13)61732-8
- **4** Amouzou A, Habi O, Bensaïd K. Reduction in child mortality in Niger: a Countdown to 2015 country case study. Lancet. 2012;380:1169-78. Medline:22999428 doi:10.1016/S0140-6736(12)61376-2
- 5 Kalter HD, Roubanatou A, Koffi A, Black RE. Direct estimates of national neonatal and child cause–specific mortality proportions in Niger by expert algorithm and physician–coded analysis of verbal autopsy interviews. J Glob Health. 2015;5:010415. Medline:25969734 doi:10.7189/jogh.05.010415
- **6** Murray CJ, Lopez AD, Black R, Ahuja R, Ali SM, Baqui A, et al. Population Health Metrics Research Consortium gold standard verbal autopsy validation study: design, implementation, and development of analysis datasets. Popul Health Metr. 2011;9:27. Medline:21816095 doi:10.1186/1478-7954-9-27
- 7 CSProX. Available: http://serpro.com/csp.html. Accessed: 6 June, 2015.
- 8 Kalter HD, Salgado R, Babille M, Koffi AK, Black RE. Social autopsy for maternal and child deaths: a comprehensive literature review to examine the concept and the development of the method. Popul Health Metr. 2011;9:45. Medline:21819605 doi:10.1186/1478-7954-9-45
- 9 Aguilar AM, Alvarado R, Cordero D, Kelly P, Zamora A, Salgado R. Mortality Survey in Bolivia: The Final Report. Investigating and identifying the causes of death for children under five. The Basic Support for Institutionalizing Child Survival (BASICS) Project. Arlington, VA; 1998. Available: http://pdf.usaid.gov/pdf_docs/PNACF082. pdf. Accessed: 14 December 2013.
- 10 Boschi–Pinto C, Young M, Black RE. The child health epidemiology reference group reviews of the effectiveness of interventions to reduce maternal, neonatal and child mortality. Int J Epidemiol. 2010;39 suppl 1:i3-6. Medline:20348123 doi:10.1093/ije/dyq018

- 11 Nevo A. Using weights to adjust for sample selection. When auxiliary information is available. J Bus Econ Stat. 2003;21:43-52. doi:10.1198/073500102288618748
- 12 WHO. Combating waterborne disease at the household level. Geneva: WHO, 2007. Available: http://www.who.int/household_water/advocacy/combating_disease.pdf. Accessed: 6 June 2016.
- 13 Dherani M, Pope D, Mascarenhas M, Smith KR, Weber M, Bruce N. Indoor pollution from unprocessed solid fuel use and pneumonia risk in children aged five years: a systematic review and meta–analysis. Bull World Health Organ. 2008;86:390-398C. Medline:18545742 doi:10.2471/BLT.07.044529
- 14 Smith KR, McCracken JP, Weber MW, Hubbard A, Jenny A, Thompson LM, et al. Effect of reduction in household air pollution on childhood pneumonia in Guatemala (RESPIRE): a randomised controlled trial. Lancet. 2011;378:1717-26. Medline:22078686 doi:10.1016/S0140-6736(11)60921-5
- 15 Karlsen S, Say L, Souza JP, Hogue CJ, Calles DL, Gülmezoglu AM, et al. The relationship between maternal education and mortality among women giving birth in health care institutions: Analysis of the cross sectional WHO Global Survey on Maternal and Perinatal Health. BMC Public Health. 2011;11:606. Medline:21801399 doi:10.1186/1471-2458-11-606
- **16** United Nations Population Fund. Marrying too young. New York: UN, 2012. Available: http://www.unfpa.org/sites/default/files/pub-pdf/MarryingTooYoung.pdf. Accessed 3 May 2015.
- 17 WHO. WHO Guidelines on preventing early pregnancy and poor reproductive outcomes among adolescents in developing countries. Geneva: WHO, 2011. Available: http://www.who.int/maternal_child_adolescent/documents/preventing_early_pregnancy/en/. Accessed: 20 November 2015.
- 18 Kramer MS, Guo T, Platt RW, Sevkovskaya Z, Dzikovich I, Collet JP, et al. Infant growth and health outcomes associated with 3 compared with 6 months of exclusive breastfeeding. Am J Clin Nutr. 2003;78:291-5. Medline:12885711
- 19 Chantry CJ, Howard C, Auinger P. Full breastfeeding duration and associated decrease in respiratory tract infection in US children. Pediatrics. 2006;117:425-32. Medline:16452362 doi:10.1542/peds.2004-2283
- 20 World Health Organization Task Force on Methods for the Natural Regulation of Fertility. The World Health Organization Multinational Study of Breast–feeding and Lactational Amenorrhea. III. Pregnancy during breast–feeding. Fertil Steril. 1999;72:431-40. Medline:10519613 doi:10.1016/S0015-0282(99)00274-5
- 21 Dewey KG, Cohen RJ, Brown KH, River LL. Effects of exclusive breastfeeding for 4 versus 6 months on maternal nutritional status and infant motor development: results of two randomized trials in Honduras. J Nutr. 2001;131:262-7. Medline:11160544
- 22 Lamberti LM, Fischer Walker CL, Noiman A, Victora C, Black RE. Breastfeeding and the risk for diarrhea morbidity and mortality. BMC Public Health. 2011;11 Suppl 3:S15. Medline:21501432 doi:10.1186/1471-2458-11-S3-S15
- 23 Black RE, Allen LH, Bhutta ZA, Caulfield LE, de Oni SM, Ezzati M, et al; Maternal and Child Undernutrition Study Group. Maternal and child undernutrition: global and regional exposures and health consequences. Lancet. 2008;371:243-60. Medline:18207566 doi:10.1016/S0140-6736(07)61690-0
- 24 Liu L, Johnson HL, Cousens S, Perin J, Scott S, Lawn JE, et al; for the Child Health Epidemiology Reference Group of WHO and UNICEF Global, regional, and national causes of child mortality: an updated systematic analysis for 2010 with time trends since 2000. Lancet. 2012;379:2151-61. Medline: 22579125 doi:10.1016/S0140-6736(12)60560-1
- 25 International Federation of Red Cross and Red Crescent Societies. Case study Tackling malnutrition in Niger, 2009. Available: https://www.ifrc.org/PageFiles/113731/Tackling%20malnutrition%20in%20Niger–EN.pdf. Accessed June 5, 2015.
- 26 Bryce J, Coitinho D, Darnton–Hill I, Pelletier D, Pinstrup–Andersen P; Maternal and Child Undernutrition Study Group. Maternal and child undernutrition: effective action at national level. Lancet. 2008;371:510-26. Medline:18206224 doi:10.1016/S0140-6736(07)61694-8
- 27 Institut National de la Statistique (INS) and ICF International. Enquête Démographique et de Santé et Indicateurs Multiples du Niger 2012. Calverton, Maryland, USA: INS et ICF International, 2013.
- 28 Müller I, Smith T, Mellor S, Rare L, Genton B. The effect of distance from home on attendance at a small rural health centre in Papua New Guinea. Int J Epidemiol. 1998;27:878-84. Medline:9839747 doi:10.1093/ije/27.5.878
- **29** UNICEF. (2003) Communities and families Improving knowledge of caregivers website. Available: http://www.unicef.org/communities/index_improvingknowledge.html. Accessed 2015 Jan 25.
- **30** Wilson SE, Ouedraogo CT, Prince L, Ouedraogo A, Hess SY, Rouamba N, et al. Caregiver recognition of child-hood diarrhea, care seeking behaviors and home treatment practices in rural burkina faso: A cross–sectional survey. PLoS ONE. 2012;7:e33273. doi:10.1371/journal.pone.0033273. Medline:22428006
- **31** Geldsetzer P, Williams TC, Kirolos A, Mitchell S, Ratcliffe LA, Kohli-Lynch MK, et al. The recognition of and care seeking behaviour for childhood illness in developing countries: A systematic review. PLoS ONE. 2014;9:e93427. Medline:24718483 doi:10.1371/journal.pone.0093427
- **32** Cervantes K, Salgado R, Choi M, Kalter HD. Rapid assessment of referral care systems: a guide for program managers. Arlington, Virginia: Basic Support for Institutionalizing Child Survival Project (BASICS II) for the United States Agency for International Development, 2003.
- 33 UNICEF. Integrated Community Case Management: WHO/ UNICEF Joint Statement. New York: UNICEF, 2012.

- 34 Bossyns P, Abache R, Abdoulaye MS, Miyé H, Depoorter A-M, Van Lerberghe W. Monitoring the referral system through benchmarking in rural Niger: an evaluation of the functional relation between health centres and the district hospital. BMC Health Serv Res. 2006;6:51. Medline:16608534 doi:10.1186/1472-6963-6-51
- 35 Simoes EA, Peterson S, Gamatie Y, Kisanga SF, Mukasa G, Nsungwa–Sabiiti J, et al. Management of severely ill children at first–level health facilities in sub–Saharan Africa when referral is difficult. Bull World Health Organ. 2003;81:522-31. Medline:12973645
- **36** Koffi AK, Libite PR, Moluh S, Wounang R, Kalter HD. Social autopsy study identifies determinants of neonatal mortality in Doume, Nguelemendouka and Abong–Mbang health districts, Eastern Region of Cameroon. J Glob Health. 2015;5:010413. Medline:26171142 doi:10.7189/jogh.05.010413
- 37 Suarez L, Simpson DM, Smith DR. Errors and correlates in parental recall of child immunizations: effects on vaccination coverage estimates. Pediatrics. 1997;99:E3-5. Medline:9113960 doi:10.1542/peds.99.5.e3
- 38 Valadez JJ, Weld LH. Maternal recall error of child vaccination status in a developing nation. Am J Public Health. 1992;82:120-2. Medline:1536315 doi:10.2105/AJPH.82.1.120
- 39 Bensaïd K, Yaroh AG, Kalter HD, Koffi AK, Amouzou A, Maina A, et al. Verbal/Social Autopsy Niger 2012–13: A new tool for a better understanding of the neonatal and child mortality situation. J Glob Health. 2016;6:010601.