Figure S1. Association between the prevalence of myopia in Chinese children with the study year.

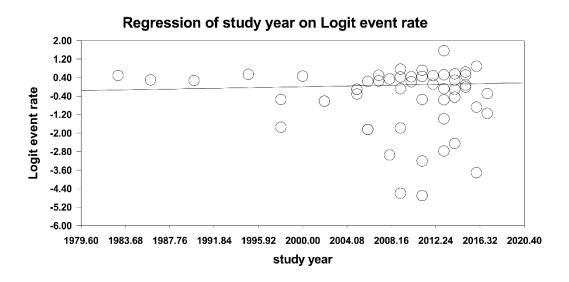


Figure S2. Association between the prevalence of high myopia in Chinese children with the study year.

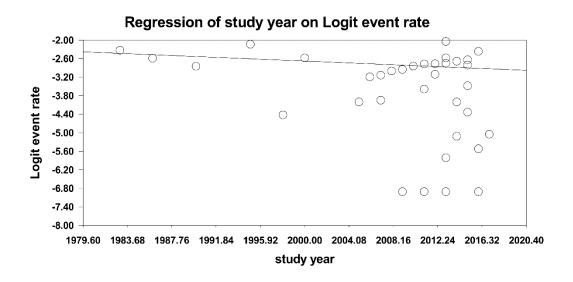


Figure S3. Association between the prevalence of hyperopia in Chinese

children with the study year.

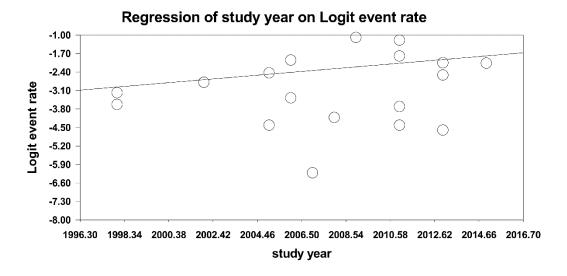


Figure S4. Association between the prevalence of astigmatism in Chinese children with the study year.

