

© 2021 The Author(s) JoGH © 2021 ISGH Cite as: Ara L, Al Amin M, Billah W, Mahmud S, Iqbal R, Rahman T, Tamal MEH, Kenah E. Effectiveness of social and behavioral change communication intervention to promote the use of 7.1% chlorhexidine for umbilical cord care in hard-to-reach rural Bangladesh: A mixed method study. J Glob Health 2021;11:04006.

Effectiveness of social and behavioral change communication intervention to promote the use of 7.1% chlorhexidine for umbilical cord care in hard-to-reach rural Bangladesh: A mixed method study

Lutfe Ara¹, Md Al Amin¹, Waseq Billah¹, Shohel Mahmud¹, Riyasad Iqbal¹, Tarannum Rahman¹, Md Ehsanul Haque Tamal¹, Eben Kenah²

¹Clinical Governance and Systems, icddr,b, Dhaka, Bangladesh

² Biostatistics Division, College of Public Health, The Ohio State University, Columbus, OH, USA

Correspondence to:

Ms. Lutfe Ara MSc Head, Clinical Governance and Systems, icddr,b 68, Shaheed Tajuddin Ahmed Sarani Mohakhali, Dhaka – 1212 Bangladesh Iutfeara@icddrb.org **Background** Developing countries account for 99.0% of the 2.7 million neonatal deaths occurring worldwide each year. Umbilical cord infection contributes greatly to this predicament, but evidence shows that 7.1% chlorhexidine solution (CHX) can substantially reduce the risk of infection. To address this challenge, this study aimed to determine the effect of a social and behavioral change communication (SBCC) intervention on promoting the use of WHO recommended CHX as well as on improving the knowledge, attitude, and practices of rural communities regarding umbilical cord care in hard-to-reach areas of Bangladesh.

Methods A pretest-posttest quasi-experimental study was conducted in two unions of Jamalpur district during 2017-2019 among 748 pregnant women in their third trimester. The SBCC intervention was implemented through townhall meetings (n=3), community meetings (n=30), and door-to-door meetings (n=22223) in Dangdhora union, which served as the intervention group, while Hativanga union was kept as a real-time comparator group. Qualitative data were collected from a total of 200 respondents, where 100 participants were chosen from both intervention and control groups. Statistical analysis was carried out in R and outcomes with *P* values less than 0.05 at 95% confidence intervals (CIs) were presented.

Results Following SBCC intervention, significant (P < 0.001) improvements were observed in the intervention group with regards to the primary objective: CHX use increased from 1.07% to 57.80%, while CHX use decreased from 1.6% to 0.0% in the control group. Meaningful improvements were also observed in relation to knowledge (29.0% to 43.0%), attitude (53.0% to 90.0%), and practices (25.0% to 70.0%) of rural communities regarding cord care. Marked improvements were also observed in the intervention group related to understanding causes of cord infections; importance of cord cleanliness; use of antiseptic and other preventive measures; care-seeking behavior; and ensuring hygienic childbirth.

Conclusions This pioneer study revealed that SBCC interventions led to an increase in CHX use and improved the knowledge, attitude and practices of Bangladeshi communities regarding cord care and cord infection. This indicates that SBCC intervention is indeed an effective and feasible method for reducing infant mortality rates in hard-to-reach populations and achieving SDG goal 3.2.

Neonatal mortality remains a key challenge facing most low- and middle-income countries (LMICs) and so reducing neonatal mortality rates (NMR) is fast becoming one of their top public health priorities [1]. In 2017, 4.1 million infants died within 1 year and 2.5 million newborn deaths occurred within 30 days of birth [2]. With an average of 7000 newborns dying every day, 1 million neonatal deaths occur within 24 hours after delivery and almost a million die within the first 6 days [2]. One-in-five of these newborns die due to various types of infections, which is the third leading cause of neonatal mortality and is responsible for 48% of all neonatal deaths during the late neonatal period (7-27 days after birth) [3-5]. Almost all of these deaths (99%) occur in LMICs where home deliveries are prevalent. In Sub Saharan Africa, South and Southeast Asia, over 70% of all births are taking place at home [6,7]. Furthermore, home deliveries consisted of 46.5%, 43.8%, 34.3%, and 15.4% of all births in Pakistan, Afghanistan, Nepal and India respectively and 2/3 of all home deliveries in South Asia are assisted by traditional birth attendants (TBAs) [5,8]. This, combined with traditional misinformed practices of applying inappropriate substances (cow dung, mustard oil, garlic, boric powder, turmeric etc.) onto the freshly cut umbilical stump, leads to increased cord infections in rural communities [1,9].

In Bangladesh, the child (under 5) mortality rate has fallen dramatically from 151 per thousand live births in 1990; to 65 per thousand live births in 2007; and to 23 per thousand live births in 2015 [10]. Nevertheless, desired progress was not achieved with regards to neonatal mortality (NMR) as the latest report from Bangladesh Demographic and Health Survey (BDHS) found the average NMR over the past five years to be 30/1000 [11]. Recently, the neonatal and infant mortality rates have decreased to 17.1 and 2.5 per 1000 births respectively in 2018, although the child (under 5) mortality rates rose to 30.2 per 1000 [12-14]. Furthermore, around 73697 infants and 50244 neonatal deaths had occurred, constituting 83.1% and 56.6% of total under-5 deaths [14-17].

Almost 50% of pregnant women in Bangladesh opt for home deliveries and over 56% of those deliveries are assisted by family members or untrained TBAs and take place in unhygienic conditions – leading to a greater number of newborn deaths [11,15]. Around 1 in 5 of these deaths are caused by infections (respiratory infections, neonatal umbilical cord infection, and tetanus) [18]. Cord infections are the result of pathogens transferred from the environment, hands of caretakers, non-sterile cutting instruments, etc., and can lead to sepsis, omphalitis and even death [1,3,19,20].

Community-based randomized trials conducted in Bangladesh, Nepal, Pakistan, and some African countries have proven that 7.1% chlorhexidine solution (CHX) is more effective in reducing umbilical cord infections compared to dry cord and other antiseptics [21]. Its application reduces NMR by 15% and incidence of omphalitis by almost 30% in high-mortality settings [22]. Consequently, the WHO included "7.1% chlorhexidine digluconate solution or gel, delivering 4% chlorhexidine" in the "WHO Model List of Essential Medicines for Children" for umbilical cord care [2]. Considering the current NMR, the government of Bangladesh (GoB), through the Ministry of Health and Family Welfare (MoH&FW), has recommended the single application of 7.1% CHX when the umbilical cord is cut or within 24 hours after birth and is currently administering a guide-line formulated to implement this mandate [1,23-26]. This brings the National Health Policy in line with Every Newborn Action Plan (set by the WHO and UNICEF) adopted by the GoB [27].

Contemporary evidence from a community-based cluster-randomized trial assessing the impact of cord cleansing with CHX on NMR, shows that chlorhexidine is currently not being used by rural communities in Bangladesh [3]. However, no prior studies were found that provided SBCC interventions to promote the use of CHX among rural communities in Bangladesh. Thus, this pilot study will be the first of its kind in South Asia to assess the rate of CHX use and the improvement in knowledge, attitude and practices (KAP) regarding umbilical cord care among communities living in hard-to-reach areas, both before and after promoting a low-cost, effective, and evidence-based SBCC intervention in hard-to-reach areas.

METHODS

Study design and participants

A pre-posttest quasi-experimental mixed-method study was carried out from September 2017 – October 2019 at the two unions (ie, the lowest rural administrative unit in Bangladesh) of Jamalpur District in three phases: (i) pre-intervention, (ii) intervention, and (iii) post-intervention to assess the effectiveness of SBCC intervention to promote KAP and use of CHX for umbilical cord care in rural communities. The target population for this study included pregnant women; their family members; TBAs, local pharmacists, and influential local personalities (teachers, religious leaders, village heads etc.).

Dangdhora and Hativanga unions (lowest administrative unit), with populations of 39977 and 20652 respectively, were selected purposively as the study sites [28,29]. Situated approximately 45 km away from the nearest city, these are two of the most remote areas of Jamalpur District. These unions were deemed as being hard-to-reach since their transportation, communication and utility infrastructures were underdeveloped; they contained no secondary or tertiary level hospitals; and had limited to no access to primary health care facilities [30,31]. Participants from Dangdhora served as the intervention group and received SBCC intervention, while participants from Hativanga served as the control group and received no intervention.

Sample size

A sample of 187 pregnant women in their third trimester was selected from each union at each phase to assess the rate of CHX use. Therefore, a total of 748 respondents were selected from both unions (with 374 being selected from both unions during pre- and post-intervention phases), wherein the required sample sizes for each phase in each union were approximated as:

$$\mathbf{n} = \frac{\left(\mathbf{z}_{\frac{\alpha}{2}} + \mathbf{z}_{\beta}\right)^{2} \left(\frac{1}{\pi_{1}(1 - \pi_{1})} + \frac{1}{\pi_{0}(1 - \pi_{0})}\right)}{\left(\ln\left(\frac{\pi_{1}}{(1 - \pi_{1})}\right) - \ln\left(\frac{\pi_{0}}{(1 - \pi_{0})}\right)\right)^{2}}$$

to detect the difference between probabilities π_0 and π_1 with power β at significance level α . To account for 10% non-participation, this sample is divided by 0.90. We chose this sample size to detect a difference of 15% point between pre- and post-intervention cumulative incidence of umbilical cord infections with 90% power at a significance level of 0.05.

To assess the KAP of respondents on umbilical cord care, data was collected from a total of 200 respondents. These included 15 postnatal mothers (n = 15); 15 grandmothers or mothers-in-laws (n = 15); 5 influential persons (n = 5), 10 TBAs (n = 10) and 5 local medicine shopkeepers (n = 5). Thus, 50 respondents were purposively selected from each union for the pre- and the post-intervention phases respectively.

Intervention procedure

Pre-intervention phase (4-month):

Pregnant women were enrolled in the study by the Field Research Assistants (FRAs) after obtaining written informed consent. All data related to delivery and umbilical cord care were collected and entered in a case report form (CRF) within 24 hours after birth; and also, on the 7th, 15th, and 28th day from birth. Omphalitis and neonatal deaths were also recorded in the CRF, and the Project Research Physician (PRP) cross-checked all data sets.

Intervention phase (4-month):

Social and Behavioral Change Communication (SBCC) model was deployed by organizing 3 town hall meetings; 30 community meetings; and 22 223 door-to-door visits at Dangdhora union. During these meetings, participants were made aware about the severity of cord infections and how 7.1% CHX can prevent infections and deaths in neonates. Meanwhile, the TBAs and community-based skilled birth attendants (CSBAs) were advised to apply this solution. Participants from Dhangdhora Union received this intervention while those from Hativangha Union were kept as a real time comparator group and were not involved in any such activities.

Post-intervention phase (4-month):

The post-intervention phase was carried out in a similar fashion to the pre-intervention phase in both Unions.

Data collection, definition of follow-up times, events, and treatments

Data were collected by FRAs using closed-ended questionnaires and recorded in CRFs through one-on-one interviews while, PRPs inspected newborns for cord infections. The follow-up time for the study to observe the use of 7.1% Chlorhexidine began once the umbilical cord was cut and continued until 28 days after birth to identify symptoms of omphalitis. Babies were assumed to be at risk of developing omphalitis from birth until the first of the following: onset of omphalitis; falling of the umbilical cord; or the end of follow-up.

Data analysis

The pre- and post-intervention data from both intervention and control groups were analyzed in a comparative model. Statistical analysis was carried out in R. To test the null hypothesis of no difference in differences, we used three variables: *intervention* equals one in the intervention village (Dangdhora) and zero in the control village (Hativanga), *endline* equals one at endline and zero at baseline, and *interaction* equals the product of intervention and endline. The difference between baseline and endline in the control village is:

$$(\beta_0 + \beta_{endline}) - \beta_0$$

and the difference between baseline and endline in the intervention village is

$$(\beta_{\textit{O}} + \beta_{\textit{endline}} + \beta_{\textit{intervention}} + \beta_{\textit{interaction}}) - (\beta_{\textit{O}} + \beta_{\textit{endline}}).$$

Thus, the difference-in-differences is:

$$(\beta_{endline} + \beta_{interaction}) - \beta_{endline} = \beta_{interaction}$$

This approach works for all of the regression models used in our analyses, and these models can be adjusted for additional covariates as needed.

To estimate the difference-in-differences in the use of 7.1% chlorhexidine, we used a linear regression model in which the outcome was an indicator of 7.1% chlorhexidine use and the predictors were intervention, end-line, and interaction as explained above. We also fit a model adjusted for mother's age, place of delivery, and birth assistant (TBA or other).

To estimate the difference-in-differences in the risk of omphalitis, we used survival analysis. For each baby, the variable *time* contained the time between the beginning and end of follow-up or onset of omphalitis, and an event indicator *omph* equaled one if there was an omphalitis onset and zero otherwise. These models included the intervention, endline, and interaction covariates as explained above, and we also adjusted for mother's age, place of delivery, and birth assistant. We fit a Cox proportional hazards model, but the scaled Schoenfeld residuals indicated violation of proportional hazards. We then fit an accelerated failure time (AFT) model with a log-logistic failure time distribution. The Cox-Snell residuals from this model indicated good fit. When fitting an adjusted model, we chose the function form for mother's age (linear, quadratic, or cubic) based on Akaike Information Criterion (AIC). We report results as log-logistic rate ratios because these have an interpretation similar to incidence rate ratios.

To estimate the effect of cord care practices and other covariates on the risk of omphalitis, we fit a log-logistic AFT model with a variable for cord care (dry cord or other substances with reference group 7.1% chlorhexidine), clamping instrument (sterile or unsterile), cutting instrument (sterile or nonsterile), neonate sex, mother's age, place of delivery, and birth assistant. The model was stratified by village, which gave the lowest value of the Akaike Information Criterion (AIC). Cox-Snell residuals indicated good fit for this model as well.

Monitoring and evaluation

An independent contract research organization (CRO) was appointed to monitor, assess and evaluate study activities. In total, they conducted 5 visits during the course of the study. At both the pre- and post-intervention phases, they checked the consent forms of the respondents; verified the investigator site review file and validated the information collected in the CRFs. Additionally, they reviewed the activities of the principal investigator and conducted random site visits. Upon completion of the study, a "close out" visit was conducted where the CRO authenticated all data collected. They then locked and sealed the hard copies of the data and place them at the custody of the principal investigator.

RESULTS

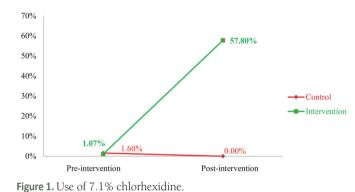
Quantitative findings

Most of the mothers inducted into the study gave birth at home, mostly assisted by the TBAs (**Table 1**). The table also shows that use of health facilities had increased in the intervention group from 9.6% to 11.8%, while in the control group it slightly decreased from 15.5% to 15.0%. The intervention group showed a significant increase in CHX use from 1.07% (95% CI=0.1% 3.8%) at the pre-intervention period to 57.80% (95% CI=50.3% 64.9%) at the post-intervention period. Meanwhile, use of CHX had in fact declined from 1.60% (95% CI=0.3% 4.6%) to 0.0% (95% CI=0.0% 2.0%) in the control group (Figure 1).

	INTER	INTERVENTION GROUP			CONTROL GROUP		
VARIABLES	Pre-intervention	Post-intervention	P value	Pre-intervention	Post-intervention	P-value	
Age of the mother:							
Mean±SD	24.2±5.1	24.8±5.0		23.4 ± 3.8	25.0±4.5		
Place of delivery:							
Home	169/187 (90.4%)	165/187 (88.2%)	0.503	158/187 (84.5%)	159/187 (85.0%)	0.889	
Health facility	18/187 (9.6%)	22/187 (11.8%)	-	29/187 (15.5%)	28/187 (15.0%)		
Home deliveries as	ssisted by:						
TBA	139/169 (82.2%)	144/165 (87.3%)	0.454	138/158 (87.3%)	152/159 (95.6%)	0.053	
CSBA	26/169 (15.4%)	16/165 (9.7%)	-	10/158 (6.3%)	2/159 (1.3%)		
Family Member	2/169 (1.2%)	3/165 (1.8%)	_	10/158 (6.3%)	5/159 (3.1%)		
Others	2/169 (1.2%)	2/165 (1.2%)	-	0/158 (0.0%)	0/159 (0.0%)		

Table 1. Age and birth history of mothers

SD – standard deviation, TBA – traditional birth attendant, CSBA – community-based skilled birth attendant



The top panel of Table 2 shows the results of the corresponding linear regression model, which shows that the difference in differences was highly statistically significant after adjustment for the age of the mother (linear), sex of the neonate, place of delivery, and birth assistant. The unadjusted results are very similar. Figure 2 shows that the rate of omphalitis had substantially decreased from 8.02% to 1.60% in the intervention group. However, no such remarkable change was observed in the control group for this variable. The bottom panel of Table 2 shows that this difference was highly statistically significant after adjustment for the age of the mother (cu-

bic polynomial), sex of the neonate, place of delivery, and birth assistant. The unadjusted results are very similar.

Table 2. Regression	coefficients for u	se of CHX and	odds ratios for	omphalitis rate	parameters
---------------------	--------------------	---------------	-----------------	-----------------	------------

Covariate	COEFFICIENT	Rate ratio	95% CONFIDENCE INTERVAL	P-VALUE		
Regression coefficients for the use of CHX (adjusted for age of mother, sex of child, place of birth, and birth attendant)						
Endline	-0.01		(-0.06, 0.04)	0.684 2		
Intervention	-0.01		(-0.07, 0.04)	0.619 3		
Interaction	0.58		(0.51, 0.66)	0.000		
Estimated log logis	tic rate ratios for the ompl	halitis onset (adjusted	for age of mother, sex of child, place	of birth, and birth at-		
tendant)						
Endline		0.88	(0.42, 1.84)	0.729		
Intervention		1.72	(0.92, 3.20)	0.089		

0.26

CHX - Chlorhexidine

Interaction

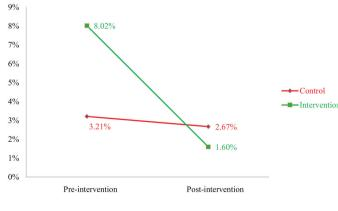


Figure 2. Rate of omphalitis.

In the invention group, use of hexisol (10.5% to 15.1%); clips as a clamping instrument (2.7% to 4.3%) and sterile clamping instruments (96.8% to 100%) increased after the intervention (**Table 3**). **Table 4** shows estimated log logistic rate ratios for omphalitis onset by type of cord care, clamping, and cutting adjusted for neonate sex, mother's age, and village. Dry cord and use of substances other than 7.1% chlorhexidine were significantly associated with higher risk of omphalitis. Figure 3 shows that government sources were mostly used by participants of both groups to obtain CHX at the pre-intervention phase. However, in the post-intervention phase, participants from the intervention group mostly obtained CHX from private sources.

(0.09, 0.80)

0.019

Table 3. Materials and measures taken for cord care

VARIABLES	INTER	INTERVENTION GROUP			CONTROL GROUP			
VARIABLES	Pre-intervention	Post-intervention	P-value	Pre-intervention	Post-intervention	P-value		
Cord cleaning instrume	ents before clamping and	cutting						
Cloth	70/152 (46.1%)	132/185 (71.4%)	0.000	114/161 (70.8%)	128/184 (69.6%)	0.000		
Cotton	1/152 (0.7%)	9/185 (4.9%)		3/161 (1.9%)	20/184 (10.9%)			
Hexisol	16/152 (10.5%)	28/185 (15.1%)		18/161 (11.2%)	20/184 (10.9%)			
Savlon	16/152 (10.5%)	0/185 (0%)		8/161 (5.0%)	8/184 (4.4%)			
Water	43/152 (28.3%)	16/185 (8.7%)		15/161 (9.3%)	1/184 (0.5%)			
Other Instruments	6/152 (4.0%)	0/185 (0%)		3/161 (1.9%)	7/184 (3.8%)			
Clamping instruments:								
Clip	5/187 (2.7%)	8/185 (4.3%)	0.000	10/187 (5.4%)	2/184 (1.1%)	0.000		
Cloth	0/187 (0%)	0/185 (0%)		1/187 (0.5%)	0/184 (0%)			
Thread	182/187 (97.3%)	177/185 (95.7%)		176/187 (94.1%)	182/184 (98.9%)			
Sterilization of clampin	g instruments:							
Sterile	181/187 (96.8%)	185/185 (100.0%)	0.014	148/187 (79.1%)	167/184 (90.8%)	0.001		
Non-sterile	6/187 (3.2%)	0/185 (0%)		39/187 (20.9%)	17/184 (9.2%)			
Cutting instruments:								
Blade	146/187 (78.1%)	166/185 (89.7%)	0.000	151/187 (80.7%)	140/184 (76.1%)	0.281		
Scissor	35/187 (18.7%)	9/185 (4.9%)		20/187 (10.7%)	32/184 (17.4%)			
Surgical Blade	6/187 (3.2%)	10/185 (5.4%)		14/187 (7.5%)	10/184 (5.4%)			
Others	0/187 (0%)	0/185 (0%)		2/187 (1.1%)	2/184 (1.1%)			
Sterilization of cutting	instruments:							
Sterile	183/187 (97.9%)	185/185 (100.0%)	0.045	165/187 (88.2%)	180/184 (97.8%)	0.000		
Non-sterile	4/187 (2.1%)	0/185 (0.0%)		22/187 (11.8%)	4/184 (2.2%)			
Measures taken for core	d care other than 7.1% ch	lorhexidine:						
Dry Cord	140/185 (75.7%)	62/79 (78.5%)	0.000	160/184 (87.0%)	159/187 (85.0%)	0.592		
Antiseptics	44/185 (23.8%)	10/79 (12.7%)		24/184 (13.0%)	28/187 (15.0%)			
Mustard Oil	1/185 (0.5%)	7/79 (8.9%)		0/184 (0.0%)	0/187 (0.0%)			

Table 4. Rate ratios of different covariates for cord care

Covariate	RATE RATIO	95% CONFIDENCE INTERVAL	<i>P</i> -value
Dry cord	2.80	(1.13, 6.98)	0.027
Non-chlorhexidine substance	3.51	(1.36, 9.05)	0.009
Unsterile clamping	1.69	(0.70, 4.08)	0.242
Unsterile cutting	1.12	(0.34, 3.68)	0.853

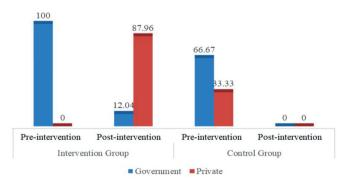


Figure 3. Sources of chlorhexidine.

Qualitative findings

Knowledge on newborn cord care

Knowledge about leaving the umbilical cord uncovered increased from 28.6% to 42.9% in the intervention group, whereas in the control group it decreased slightly from 37.1% to 34.3%. Moreover, knowledge about applying substances after cleaning the stump also increased from 37.1% to 68.6% in the intervention group. All (100.0%) respondents in the intervention group were aware of cord infection symptoms after intervention, a significant increase from 22.9% during pre-intervention (**Table 5**).

In this regard, a post-natal mother quoted that:

"I didn't know that 7.1% Chlorhexidine can save my child from infection. I used to only apply mustard oil on the umbilical cord after cutting it."

Another post-natal mother (Box 1) stated that:

"I didn't know that my elder son had cord infection which ultimately cost his life. After learning about the symptoms, I have become careful and have used 7.1% Chlorhexidine for my newborn."

Attitudes on newborn cord care

Major improvements were observed in the attitude of local communities regarding cord infections as the proportion of respondents strongly agreeing to it being a serious cause of illness increased from 72.0% to 90.0% and from 86% to 90% in intervention and control group respectively. Participants also showed increased in-

Table 5. Respondent s know	vieuge on newborn cord car	E			
VARIABLES	INTERVENT	ION GROUP	CONTROL GROUP		
VARIABLES	Pre-intervention, n (%)	Post-intervention, n (%)	Pre-intervention, n (%)	Post-intervention, n (%)	
Should the umbilical stum	p of your baby be covered wit	h a cloth/bandage or uncovered	d?		
Covered	24/35 (68.6%)	20/35 (57.1%)	21/35 (60.0%)	23/35 (65.7%)	
Uncovered	10/35 (28.6%)	15/35 (42.9%)	13/35 (37.1%)	12/35 (34.3%)	
Don't know	1/35 (2.9%)	0/35 (0%)	1/35 (2.9%)	0/35 (0%)	
After cleaning your baby's	soiled umbilical stump, shoul	d any substances be applied to) it?		
Yes	13/35 (37.1%)	24/35 (68.6%)	16/35 (45.7%)	31/35 (88.6%)	
No	22/35 (62.9%)	11/35 (31.4%)	19/35 (54.3%)	4/35 (11.4%)	
Do you know the symptom	is of cord infections are?				
Navel swelling and redness	18/35 (51.4%)	19/35 (54.3%)	13/35 (37.1%)	28/35 (80.0%)	
Pus discharge and bleeding	9/35 (25.7%)	16/35 (45.7%)	9/35 (25.7%)	7/35 (20.0%)	
Don't know	8/35 (22.9%)	0/35 (0%)	13/35 (37.1%)	0/35 (0%)	
Do you know the preventive	ve measures against cord infec	tions?			
Should use antiseptic or Savlon	1/35 (2.9%)	3/35 (8.6%)	2/35 (5.7%)	9/35 (25.7%)	
Maintain cleanliness, Cover navel and proper care	16/35 (45.7%)	10/35 (28.6%)	17/35 (48.6%)	9/35 (25.7%)	
Don't know	17/35 (48.6%)	22/35 (62.9%)	14/35 (40.0%)	17/35 (48.6%)	
Avoid sweets	1/35 (2.9%)	0/35 (0%)	2/35 (5.7%)	0/35 (0%)	

Table 5. Respondent's knowledge on newborn cord care

Box 1. Case study 1

Mrs. Foolbanu (Pseudonym) is 28-year-old resident of the intervention Union and a mother of 3 children. She did not know that the minimum number of ante-natal visits (ANV) is 4. During the intervention period, she learned about the importance of these visits and realized that anaemia was the reason for her prior miscarriages.

She also previously lacked knowledge regarding symptoms of cord infections and had even applied "cow dung" to the freshly cut umbilical cord stump of her previous 1-month old baby boy. This only aggravated his condition and led to his untimely death. However, recently TBAs had applied chlorhexidine immediately after cutting the umbilical cord of her new-born baby and tied it securely with sterilized materials. She was extremely satisfied with the intervention and believed it to have saved both their lives.

terest (rising from 82.0% to 98.0% in the intervention and from 96% to 98% in the control group) in applying 7.1% Chlorhexidine after birth of newborns. Moreover, the proportion of respondents strongly disagreeing about use of old razor blade rose from 36.0% to 96.0% in the intervention group while, in the control group, this actually decreased from 96.0% to 38.0% (**Table 6**). Accordingly, one of the TBAs stated:

"I didn't know that a used razor blade cannot be used repeatedly for cord-cutting or that it needs to be sterilized completely. I used to clean it with soap and water but now, I boil it and also apply Savlon before use."

Table 6. Respondent's attitude on new	vborn cord care
---------------------------------------	-----------------

VARIABLES	INTERVENT	ION GROUP	CONTROL GROUP		
VARIABLES	Pre-intervention, n (%)	Post-intervention, n (%)	Pre-intervention, n (%)	Post-intervention, n (%)	
A previously used razor bla	de can be washed and used to	o cut the cord:			
Agree	4/50 (8.0%)	0/50 (0%)	0/50 (0%)	6/50 (12.0%)	
Disagree	28/50 (56.0%)	2/50 (4.0%)	2/50 (4.0%)	25/50 (50.0%)	
Strongly disagree	18/50 (36.0%)	48/50 (96.0%)	48/50 (96.0%)	19/50 (38.0%)	
A dirty umbilical cord can	cause infection in your baby:				
Strongly agree	26/50 (52.0%)	42/50 (84.0%)	27/50 (54.0%)	37/50 (74.0%)	
Agree	19/50 (38.0%)	7/50 (14.0%)	3/50 (6.0%)	13/50 (26.0%)	
Disagree	0/50 (0%)	1/50 (2.0%)	1/50 (2.0%)	0/50 (0%)	
Strongly disagree	5/50 (10.0%)	0/50 (0%)	19/50 (38.0%)	0/50 (0%)	
Umbilical cord infection is	a serious cause of illness:				
Strongly agree	36/50 (72.0%)	45/50 (90.0%)	43/50 (86.0%)	45/50 (90.0%)	
Agree	14/50 (28.0%)	5/50 (10.0%)	7/50 (14.0%)	5/50 (10.0%)	
Do people in the communit	y ever use antiseptic or liquid	l solution or 7.1% chlorhexidi	ne to clean the cord?		
Yes	41/50 (82.0%)	49/50 (98.0%)	48/50 (96.0%)	49/50 (98.0%)	
No	9/50 (18.0%)	1/50 (2.0%)	2/50 (4.0%)	1/50 (2.0%)	

Practices on newborn cord care

During pre-intervention, 60.0% and 55.9% of respondents in the intervention and control group respectively, used sterile materials whereas, this number increased to 100.0% for both groups post-intervention. The study found that 70.0% of respondents in the intervention group had applied 7.1% Chlorhexidine to the cord stump after SBCC (increasing from only 25.0% during pre-intervention). Furthermore, TBAs were applying this substance in all cases at the intervention village, whereas use of 7.1% Chlorhexidine actually declined (28.6% to 14.3%) in the control group (Table 7). The interviews yielded similar findings as a TBAs (after receiving SBCC) stated (Box 2):

"Previously, I used povidone but now, I use Hexicord until the cord falls off."

Table 7. Respondent's practices on newborn cord care

	INTERVENTION GROUP		CONTROL GROUP	
VARIABLES	Pre-intervention, n (%)	Post-intervention, n (%)	Pre-intervention, n (%)	Post-intervention, n (%)
Were the materials used fo	r tying the cord available at h	ome?		
Yes	21/35 (60.0%)	30/35 (100.0%)	19/35 (55.9%)	35/35 (100.0%)
No	14/35 (40.0%)	0/35 (0%)	15/35 (43.1%)	0/35 (0%)
Was something applied on	the cord after the cord was co	at?		
Yes	8/35 (22.9%)	25/35 (71.4%)	7/35 (20.0%)	33/35 (94.3%)
No	27/35 (77.1%)	10/35 (28.6%)	28/35 (80.0%)	2/35 (5.7%)
If "yes", what was applied	on the cord stump?			
Savlon	3/8 (37.5%)	6/20 (30.0%)	3/35 (42.9%)	24/28 (85.7%)
Hexicord	2/8 (25.0%)	14/20 (70.0%)	2/35 (28.6%)	4/28 (14.3%)
Povidon, Vermilion, Viodin	3/8 (37.5%)	0/20 (0%)	1/35 (14.3%)	0/28 (0%)
Don't know	0/8 (0%)	0/20 (0%)	1/35 (14.3%)	0/28 (0%)
If "yes", who did apply the	se substances?			
Mother	2/6 (33.3%)	0/20 (0%)	1/7 (14.3%)	0/28 (0%)
Grandmother	3/6 (50.0%)	0/20 (0%)	2/7 (28.6%)	0/28 (0%)
Traditional birth attendants	1/6 (16.7%)	20/20 (100.0%)	2/7 (28.6%)	28/28 (100.0%)
Others			2/7 (28.6%)	0/28 (0%)
What do you do if the baby	y's cord has redness or swellir	ig or pus formation?		
Take advice	33/35 (94.3%)	32/34 (94.1%)	33/35 (94.3%)	35/35 (100.0%)
Apply medicine, powder or				
mustard oil after cleaning	2/35 (5.7%)	2/34 (5.9%)	1/35 (2.95%)	0/35 (0%)
with Savlon				
Don't know	0/35 (0%)	0/34 (0%)	1/35 (2.9%)	0/35 (0%)

Box 2. Case study 2

Traditional birth attendant (TBA), Mrs. Roxana (Pseudonym) aged 60, has delivered babies at the intervention Union for over 30 years. She had learned everything she knows from her mother who was also a TBA. However, after witnessing some complications during deliveries that led to the death of the mother and/or neonate, she opted to receive training. Previously, she would have only applied Savlon but after attending SBCC interventions, she has started using Hexicord which she now carries to deliveries or orders for it prior to attending the mother. Furthermore, she now ensures that the umbilical cord is cut with a new sterilized blade and is tied by a clean thread.

Ante-natal care and birth history of ante-natal mother

A significant increase (80.0%) in attendance of antenatal care (ANC) was observed in pregnant mothers in the intervention group post-intervention. Among them, three-fourth of ante-natal mothers visited ANCs around 1-3 times, whereas the rest (one-fourth) attended 4-6 times (Table 8). In this regard, one of the ante-natal mothers said:

"I did not know that the minimum number of antenatal visits should be 4. Had I known, then I would have visited at least 4 times."

Table 8 shows that two-thirds of participants reported seeking antenatal care for the first time between 5-6 months into their pregnancy while the rest visited ANCs much earlier (between 1-4 months). Before the intervention, about half of antenatal mothers either did not get any advice (27.3%) or could not remember (18.2%) the advice received from ANCs (**Table 8**). However, this scenario changed for all mothers after intervention.

	ION GROUP	CONTROL GROUP		
Pre-intervention, n (%)	Post-intervention, n (%)	Pre-intervention, n (%)	Post-intervention, n (%)	
NC) during the pregnancy:				
11/15 (73.3%)	12/15 (80.0%)	6/15 (40.0%)	11/15 (73.3%)	
4/15 (26.7%)	3/15 (20.0%)	9/15 (60.0%)	4/15 (26.7%)	
d:				
9/11 (81.8%)	9/12 (75.0%)	6/6 (100.0%)	7/10 (70.0%)	
2/11 (18.2%)	3/12 (25.0%)	0/6 (0%)	3/10 (30.0%)	
cy when first attended ANC:				
4/11 (36.4%)	4/12 (33.3%)	5/6 (83.3%)	7/11 (63.6%)	
7/11 (63.6%)	8/12 (66.7%)	1/6 (16.7%)	4/11 (36.4%)	
nic:				
0/11 (0%)	7/12 (58.3%)	0/6 (0%)	8/11 (72.7%)	
6/11 (54.5%)	5/12 (41.7%)	4/6 (66.7%)	3/11 (27.3%)	
3/11 (27.3%)	0/12 (0%)	2/6 (33.3%)	0/11 (0%)	
2/11 (18.2%)	0/12 (0%)	0/6 (0%)	0/11 (0%)	
	NC) during the pregnancy: 11/15 (73.3%) 4/15 (26.7%) d: 9/11 (81.8%) 2/11 (18.2%) cy when first attended ANC: 4/11 (36.4%) 7/11 (63.6%) id: 0/11 (0%) 6/11 (54.5%) 3/11 (27.3%)	AC) during the pregnancy: 11/15 (73.3%) 12/15 (80.0%) 4/15 (26.7%) 3/15 (20.0%) d: 9/11 (81.8%) 9/12 (75.0%) 2/11 (18.2%) 3/12 (25.0%) 2/11 (18.2%) 3/12 (25.0%) cy when first attended ANC: 4/11 (36.4%) 4/11 (36.6%) 8/12 (66.7%) ic: 0/11 (0%) 6/11 (54.5%) 5/12 (41.7%) 3/11 (27.3%) 0/12 (0%)	NC) during the pregnancy: $12/15 (80.0\%)$ $6/15 (40.0\%)$ $11/15 (73.3\%)$ $12/15 (80.0\%)$ $6/15 (40.0\%)$ $4/15 (26.7\%)$ $3/15 (20.0\%)$ $9/15 (60.0\%)$ $4/15 (26.7\%)$ $3/15 (20.0\%)$ $9/15 (60.0\%)$ $4/15 (26.7\%)$ $3/12 (25.0\%)$ $6/6 (100.0\%)$ $2/11 (18.2\%)$ $3/12 (25.0\%)$ $0/6 (0\%)$ cy when first attended ANC: $4/11 (36.4\%)$ $4/12 (33.3\%)$ $5/6 (83.3\%)$ $7/11 (63.6\%)$ $8/12 (66.7\%)$ $1/6 (16.7\%)$ ic: $0/11 (0\%)$ $7/12 (58.3\%)$ $0/6 (0\%)$ $6/11 (54.5\%)$ $5/12 (41.7\%)$ $4/6 (66.7\%)$ $3/11 (27.3\%)$ $0/12 (0\%)$ $2/6 (33.3\%)$	

Table 8. Antenatal care and birth history of mothers

ANC – antenatal care

Decision-making and general aspects regarding delivery

Almost all decisions about place of delivery were taken by either the head of the family; or by the breadwinner; or by the male counterpart of ante-natal mothers (Box 3). Only one neonatal mother reported taking the decision herself about place of delivery. A grand-mother interviewed stated:

"I was not given the right to decide the place of delivery. If I was given the choice, then I could have talked to my daughter and her ante-natal period could have gone smoother."

Trained TBAs from reputed institutions assisted in many deliveries and almost all of them reported that families of ante-natal mothers call them first when labor pains begin. A TBAs stated that:

"We are the first to be contacted in case of home deliveries and so we should be given professional training on safe home deliveries."

Box 3. Case study 3

Md Masud (Pseudonym) is an 80-year-old grandfather of a 1-month old baby boy from the intervention union. He said that his daughter had lost her first baby due to complications during pregnancy. She had survived a seizure but delivered a stillborn baby after not being allowed to go to the Upazila Health Complex (UHC). After attending the intervention, his daughter felt empowered and was able to decide on the place of delivery herself and visited the UHC eight times for ante-natal care (ANC). She was given medication to control her high blood pressure and finally gave birth to a healthy baby at home assisted by a TBA. The TBA applied Hexicord to the freshly cut cord stump and advised to continue application until cord fall.

DISCUSSION

Several studies pointed out that incorporating CHX in cord care practices can significantly reduce cord infections and thereby NMR [1-4]. Therefore, Save the Children (with the support of USAID and MoH&FW) implemented the MaMoni HSS project in 2015 to train CSBAs on using 7.1% CHX. In 2019, a follow up study examined use of CHX in public health care facilities of Bangladesh [23-27]. However, those studies did not implement SBCC interventions nor analyze CHX use in rural households. In contrast, our study assessed the effectiveness of SBCC interventions in promoting use of 7.1% chlorhexidine and improving the knowledge, attitude, and practices of communities relating to cord care in hard-to-reach areas of Bangladesh.

The success of the intervention is evident in **Figure 1**. As there was no reported chlorhexidine use in control villages during the end-line survey, regression models for binary outcomes using log or logit link functions will not converge. Thus, we fit a linear regression model with an interaction term to test the null hypothesis of no difference-in-differences. SBCC intervention increased 7.1% CHX use from 1.07% to 57.8% in the inter-

PAPERS

The coefficient on *intervention* shows that there was probably a higher risk of omphalitis in the intervention village than there was in the control village (P=0.06) at baseline. The coefficient on *end-line* shows (**Table 2**) that there was a slight decrease in omphalitis risk in the control village, but this was not statistically significant (P=0.76). The coefficient on the interaction term shows that the intervention village had a much larger reduction in omphalitis risk than the control village, with an interaction odds ratio of 0.12 and P value of 0.02. These results support the conclusion that the intervention was successful in reducing the risk of omphalitis in the intervention village. Due to the design of the study, it is unlikely that the large apparent effect of the intervention is attributable to confounding (because each village was compared to itself), selection bias, or differential misclassification. This study was the first of its kind to be conducted in South Asia and so these findings will prove beneficial to other developing countries as well.

Our study strongly suggests that chlorhexidine is the safest substance for cord care (P=0.027) which is concurrent with previous studies [3,21,22]. Findings also suggest that using a sterile clamping instrument is relatively more important than using a sterile cutting instrument and that male babies are at a higher risk of developing omphalitis, though these results are not statistically significant (Table 4). Nevertheless, use of non-sterile cutting instruments was always discouraged as well. If we fit the same model with two categories for dry cord and other substances, we get very similar results for clamping, cutting, and sex. Additionally, both dry cord care and use of other substances are associated with higher risk of omphalitis (Table 4).

The study design does not prevent confounding of the association between reported cord care and risk of omphalitis in the same way that it prevents confounding by groups (**Table 2**). The association between reported chlorhexidine use and omphalitis is strong, so the results of this study support the conclusion that using 7.1% chlorhexidine on the umbilical cord substantially reduces risk of omphalitis. All three analyses showed that SBCC interventions substantially improved use of 7.1% chlorhexidine for cord care and reduced risk of developing omphalitis in neonates.

The study revealed that public sources of CHX (community clinics) were limited compared to private sources (pharmacies, shops etc.). Results show that all respondents in the intervention group during pre-intervention (n=2, 100.0%) acquired Chlorhexidine from government sources whereas, post-intervention, most (n=95, 87.96%) respondents acquired it from private sources. Although studies show that CHX supplies at government facilities have rocketed since 2015, our findings reveal rural people are not obtaining CHX from government sources (127]. This indicates that increased awareness about the availability and proximity of private sources (through SBCC) had increased usage of 7.1% chlorhexidine. Thus, the GoB may use SBCC to increase CHX use in rural communities.

Previous studies exhibited knowledge gaps and lack of communication about cord care in rural communities [27,32-35]. However, the number of mothers that demonstrated improved knowledge about keeping the cord stump uncovered increased from 28.6% to 42.9% in the intervention group, whereas the control group displayed a decrease. Furthermore, significant improvement in knowledge on applying substances (37.1% to 68.6%) and on identifying symptoms of omphalitis (77.1% to 100.0%) was recorded in the intervention group post-intervention.

The WHO emphasized the importance of safe cord-cutting to prevent neonatal tetanus or sepsis and ultimately death [33,36,37]. Accordingly, an increase in attitude on cord care in relation to re-using previously used razor blades (36.0% to 96.0%); cleanliness of the umbilical cord (52.0% to 84.0%); and umbilical cord infections (72.0% to 90.0%) was observed in the intervention group. Moreover, in contrast to the control group, attitudes of communities on using antiseptics or 7.1% Chlorhexidine in cord care improved from 82.0% to 98.0% in the intervention group.

Cord care practices had also dramatically improved in all segments after SBCC as the availability of essential materials for cord care in households increased (60.0% to 100.0%) and the practice of applying a substance on the cord stump also rose by almost 50% in the intervention group. These results are congruent with studies conducted in India and Egypt [37-39]. Also, Behavioral Change Communication (BCC) interventions were implemented in 2016 by Nepal to improve knowledge, attitudes and perceptions among health care workers

PAPERS

and people living in hard-to-reach areas by qualitatively exploring barriers and facilitators of acquiring chlorhexidine [31]. India took a different approach in 2013 by solely focusing on training government officials to implement SBCC for maternal and neonatal care [40]. Contrary to both, our study was one of the first in South Asia to implement SBCC for promoting CHX use among hard-to-reach rural populations.

The crucial strength of our study is its uniqueness in terms of study aim, place, and intervention methods. No similar study was conducted in context of our country, especially in terms of using SBCC interventions to promote health behavior and practices. However, geographical location of the study groups; diverse socio-economic profiles of respondents; and lack of data about previous pregnancies of respondents are some limitations of this study.

CONCLUSIONS

This mixed method pilot study shows that SBCC is an effective mechanism for promoting 7.1% chlorhexidine use and for improving KAP of rural communities regarding cord care and cord infection in Bangladesh. The success of SBCC is evident when comparing and contrasting the findings of the intervention and control groups Furthermore, the interventions were able to bring a positive change in the KAP as well as behavior of house-holds in relation to use of chlorhexidine. Nevertheless, further investigations are needed to assess and identify broader and long-term effects of SBCC on larger study groups and in diverse geographical locations. Being a pilot study, the study team recommends that the GoB design and implement a scaled-up and extended action research and intervention program to reap the benefits of SBCC interventions. Finally, the study outcomes are expected to be helpful for policymakers; health care professionals; governmental and non-governmental authorities (domestic and international); and researchers to take effective and efficient actions to promote chlorhexidine. Such initiatives will greatly reduce NMR throughout the world and thereby lead countries to meet SDGs, including Goal 3.2.2.

Acknowledgments: L.A. received a grant from the United States Agency for International Development (USAID) and was supported by the National Academy of Sciences (NAS) to conduct the PEER project. icddr,b acknowledges with gratitude the commitment of USAID and NAS to its research efforts. icddr,b is also grateful to the Governments of Bangladesh, Canada, Sweden and the UK for providing core/unrestricted support.

Disclaimer: The findings and views presented in this article are those of the authors and do not necessarily represent the official positon of the institution or donors.

Ethics Approval: Ethical clearance was obtained from the Institutional Review Board of icddr,b (Protocol No: PR-17023) and informed written consent was collected from all respondents through their signature or thumbprint.

Funding: The study was funded by the United States Agency for International Development (USAID) [AID-0AA-A-11-00012] in association with National Academy of Science (NAS) [NAS SUBAWARD NO: 2000007596].

Authorship contributions: LA conceived, designed and developed the study; acquired funds; developed the background, models and methods; and obtained institutional approval. Literature was reviewed by TR, while MEHT used Oracle to create forms for data entry and was primarily responsible for data cleaning. Thereafter, EK, SM, and MAA analyzed the data and prepared results. Tables and figures were produced by MAA. Manuscript was drafted and edited by LA with the assistance from MAA, WB and RI. EK and LA interpreted and critically discussed the data.

Competing interests: The authors completed the ICMJE Unified Competing Interest form (available upon request from the corresponding author), and declare no conflicts of interest.

- 1 Newborns: reducing mortality. World Health Organization. 2019. Available: https://www.who.int/news-room/fact-sheets/de-tail/newborns-reducing-mortality. Accessed: 28 February 2020.
- 2 Neonatal mortality, Global Health Observatory (GHO) data. World Health Organization. 2015. Available: http://www.who. int/gho/child_health/mortality/neonatal_text/en/. Accessed: 28 February 2020.
- 3 Arifeen SE, Mullany LC, Shah R, Mannan I, Rahman SM, Talukder MR, et al. The effect of cord cleansing with chlorhexidine on neonatal mortality in rural Bangladesh: a community-based, cluster-randomised trial. Lancet. 2012;379:1022-8. Medline:22322124 doi:10.1016/S0140-6736(11)61848-5
- 4 Gathwala G, Sharma D, Bk B. Effect of topical application of chlorhexidine for umbilical cord care in comparison with conventional dry cord care on the risk of neonatal sepsis: a randomized controlled trial. J Trop Pediatr. 2013;59:209-13. Medline:23407285 doi:10.1093/tropej/fmt003
- 5 Lawn JE, Blencowe H, Oza S, You D, Lee AC, Waiswa P, et al. Every Newborn: progress, priorities, and potential beyond survival. Lancet. 2014;384:189-205. Medline:24853593 doi:10.1016/S0140-6736(14)60496-7

- 6 Lawn JE, Cousens S, Zupan J, Team LNSS. 4 million neonatal deaths: when? Where? Why? Lancet. 2005;365:891-900. Med-line:15752534 doi:10.1016/S0140-6736(05)71048-5
- 7 Montagu D, Yamey G, Visconti A, Harding A, Yoong J. Where Do Poor Women in Developing Countries Give Birth? A Multi-Country Analysis of Demographic and Health Survey Data. PLoS One. 2011;6:e17155. Medline:21386886 doi:10.1371/ journal.pone.0017155
- 8 Benedict RK, Craig HC, Torlesse H, Stoltzfus RJ. Trends and predictors of optimal breastfeeding among children 0–23 months, South Asia: Analysis of national survey data. J Matern Child Nutri. 2018;14 S4:e12698. Medline:30499250 doi:10.1111/mcn.12698
- 9 Coffey PS, Brown SC. Umbillical cord-care practices in low-and middle-income countries: a systematic review. BMC Preg and Childbir. 2017;17:68. Medline:28219420 doi:10.1186/s12884-017-1250-7
- 10 Bangladesh Demographic and Health Survey. 2007. Available: http://www.dghs.gov.bd/licts_file/images/BDHS/BDHS_2007. pdf. Accessed: 28 February 2020.
- 11 Bangladesh Demographic Health Survey Key Indicators. Dhsprogram.com. 2018. Available: https://dhsprogram.com/publications/publication-PR104-Preliminary-Reports-Key-Indicators-Reports.cfm. Accessed: 30 March 2020.
- 12 Number of infant deaths Bangladesh | Data. The World Bank. 2019. Available: https://data.worldbank.org/indicator/SH.DTH. IMRT?locations=BD. Accessed: 25 February, 2020.
- 13 Number of neonatal deaths Bangladesh | Data. The World Bank. 2019. Available: https://data.worldbank.org/indicator/ SH.DTH.NMRT?locations=BD. Accessed: 25 February 2020.
- 14 Mortality rate, under-5 (per 1,000 live births) Bangladesh | Data. 2019. Available: https://data.worldbank.org/indicator/SH. DYN.MORT?locations=BD. Accessed: 25 February 2020.
- 15 Bangladesh Demographic and Health Survey. 2014. Available: https://dhsprogram.com/pubs/pdf/FR311/FR311.pdf. Accessed: 25 February 2020.
- 16 Mortality rate, neonatal (per 1,000 live births) Bangladesh | Data. The World Bank. 2019. Available: https://data.worldbank. org/indicator/SH.DYN.NMRT?locations=BD. Accessed: 25 February, 2020.
- 17 Mortality rate, infant (per 1,000 live births) Bangladesh | Data. The World Bank. 2019. Available: https://data.worldbank.org/ indicator/SP.DYN.IMRT.IN?locations=BD. Accessed: 25 February 2020.
- 18 Child survival in Bangladesh. UNICEF. 2010. Available: http://www.unicef.org/bangladesh/Child_Surviva_in_Bangladesh.pdf. Accessed: 25 February 2020.
- **19** Mullany LC, Darmstadt GL, Tielsch JM. Role of antimicrobial applications to the umbilical cord in neonates to prevent bacterial colonization and infection: a review of the evidence. J Pediatr Infect Dis. 2003;22:996-1002. Medline:14614373 doi:10.1097/01.inf.0000095429.97172.48
- 20 Zupan J, Garner P, Omari AA. Topical umbilical cord care at birth. Cochrane Database Syst Rev. 2004;CD001057. Medline: 15266437
- 21 Imdad A, Mullany LC, Baqui AH, El Arifeen S, Tielsch JM, Khatry SK, et al. The effect of umbilical cord cleansing with chlorhexidine on omphalitis and neonatal mortality in community settings in developing countries: a meta-analysis. BMC Pub Health. 2013;13 S3:S15. Medline:24564621 doi:10.1186/1471-2458-13-S3-S15
- 22 Sankar MJ, Chandrasekaran A, Ravindranatha A, Agarwal R, Paul VK. Umbillical cord cleansing with chlorhexidine in neonates: a systematic review. J Perinatol. 2016;36 Suppl 1:S12-20. Medline:27109088 doi:10.1038/jp.2016.28
- 23 Bangladesh: National Newborn Health Situation Analysis Report 2014. Healthy Newborn Network. 2016. Available: https:// www.healthynewbornnetwork.org/resource/bangladesh-national-newborn-health-situation-analysis-report-2014/. Accessed: 24 February 2020.
- 24 Supporting the scale-up of universal cord stump cleansing in Bangladesh: Successes and challenges [Internet]. Healthy Newborn Network. 2018. Available: https://www.healthynewbornnetwork.org/resource/supporting-the-scale-up-of-universal-cord-stump-cleansing-in-bangladesh-successes-and-challenges/. Accessed: 24 February 2020.
- 25 Chlorhexidine for Umbilical Cord Care. A Value Chain Analysis in Bangladesh. Gvcc.duke.edu. 2016. Available: https://gvcc. duke.edu/cggclisting/chlorhexidine-for-umbilical-cord-care-a-value-chain-analysis-in-bangladesh/ Accessed: 24 February 2020.
- 26 National Neonatal Health Strategy and Guidelines for Bangladesh. Ministry of Health & Family Welfare. 2009. Available: https://extranet.who.int/nutrition/gina/sites/default/files/BGD%202009%20National%20Neonatal%20Health%20Strategy.pdf. Accessed: 25 February 2020.
- 27 Callaghan-Koru JA, Khan M, Islam M, Sowe A, Islam J, Billah SM, et al. Implementation outcomes of the national scale-up of chlorhexidine cord cleansing in Bangladesh's public health system. J Glob Health. 2019;9:020410. Medline:31656605 doi:10.7189/jogh.09.020410
- 28 Dangdhora Union no. 0. Dungdharaup.jamalpur.gov.bd. 2019. Available: http://dungdharaup.jamalpur.gov.bd/site/page/1768ba3a-1e86-11e7-8f57-286ed488c766/%E0%A6%97%E0%A7%8D%E0%A6%B0%E0%A6%BE%E0%A6%AE%E 0%A6%B8%E0%A6%AE%E0%A6%B9%E0%A6%B9%E0%A7%87%E0%A6%B0%20%E0%A6%A4%E0%A6%BE%E0%A 6%B2%E0%A6%BF%E0%A6%95%E0%A6%BE. Accessed: 26 February 2020.
- 29 Hatibanga Union no. 04. Hatibangaup.jamalpur.gov.bd. 2019. Available: http://hatibangaup.jamalpur.gov.bd/site/ page/170c366b-1e86-11e7-8f57-286ed488c766/%E0%A6%8F%E0%A6%95%20%E0%A6%A8%E0%A6%9C%E0%A6%B 0%E0%A7%87%20%E0%A6%B9%E0%A6%BE%E0%A6%A4%E0%A7%80%E0%A6%AD%E0%A6%BE%E0%A6%99%E 0%A7%8D%E0%A6%97%E0%A6%BE Accessed: 26 February 2020.
- **30** Brackertz N. Who is hard to reach and why? Institute of Social Research Working Paper, Swinburne University of Technology Institute of Social Research. 2007.
- 31 Mainalia A, Kunwarb A, Dhakalc L. Scaling Up Chlorhexidine for Umbillical Cord Care in Hard-To-Reach-Areas, Far-Western, Nepal. KnE Life Sciences. 2018;4:109. doi:10.18502/kls.v4i4.2269

- 32 Alam MA, Ali N, Sultana N, Mullany L, Teela K, Khan N, et al. Newborn umbilical cord and skin care in Sylhet District, Bangladesh: implications for the promotion of umbilical cord cleansing with topical chlorhexidine. J Perinatol. 2008;28 Suppl 2:S61. Medline:19057570 doi:10.1038/jp.2008.164
- **33** Majumder S, Najnin Z, Ahmed S, Bhuiyan S. Knowledge and attitude of essential newborn care among postnatal mothers in Bangladesh. J Health Res. 2018;32:440-8. doi:10.1108/JHR-05-2018-0015
- 34 Ghose B, Feng D, Tang S, Yaya S, He Z, Udenigwe O, et al. Women's decision-making autonomy and utilisation of maternal healthcare services: results from the Bangladesh Demographic and Health Survey. BMJ Open. 2017;7:e017142. Medline:28882921 doi:10.1136/bmjopen-2017-017142
- 35 Shahin M, Haque M, Mainuddin G, Chowdhury M, Suchi Z, Khan M. Neonatal Care Awareness among Bangladesh Women. J MOJ Pub Health. 2015;2.
- **36** Memon J, Holakouie-Naieni K, Majdzadeh R, Yekaninejad M, Garmaroudi G, Raza O, et al. Knowledge, attitude, and practice among mothers about newborn care in Sindh, Pakistan. BMC Pregnancy Childbirth. 2019;19:329. Medline:31492146 doi:10.1186/s12884-019-2479-0
- 37 Darmstadt GL, Hussein M, Winch P, Haws R, Gipson R, Santosham M. Practices of rural Egyptian birth attendants during the antenatal, intrapartum and early neonatal periods. J Health Popul Nutr. 2008;26:36. Medline:18637526
- **38** Agrawal PK, Agrawal S, Mullany L, Darmstadt G, Kumar V, Kiran U, et al. Clean cord care practices and neonatal mortality: evidence from rural Uttar Pradesh, India. J Epidemiol Community Health. 2012;66:755-8. Medline:22493477 doi:10.1136/ jech-2011-200362
- 39 Kumar V, Mohanty S, Kumar A, Misra R, Santosham M, Awasthi S, et al. Effect of community-based behaviour change management on neonatal mortality in Shivgarh, Uttar Pradesh, India: a cluster-randomised controlled trial. Lancet. 2008;372:1151-62. Medline:18926277 doi:10.1016/S0140-6736(08)61483-X
- 40 Training for Information, Education, and Communication (IEC) Officer. The compassforsbc.org. 2013. Available: https://www.thecompassforsbc.org/sbcc-tools/training-information-education-and-communication-iec-officers. Accessed: 26 February 2020.